


ULTIMATE PROFESSIONAL MOUND CLAY

- Crushed & Screened Down to 1/8"
- Dark Gray Pure Gumbo Clay
- Extreme Packing Density
- Our Most Durable Mound Clay



Just Add Water, Mix, and Pack to Get Clay That's Ready for Play.




Excavate desired area to a three inch depth.



Apply Black Stick™ Mound Clay.



Add water to achieve desired consistency.



Work moisture into clay and compact until firm with tamp. Cover mound clay with conditoner or infield mix.

Black Stick Mound Clay is Available for Delivery In:

50 lb. Bag





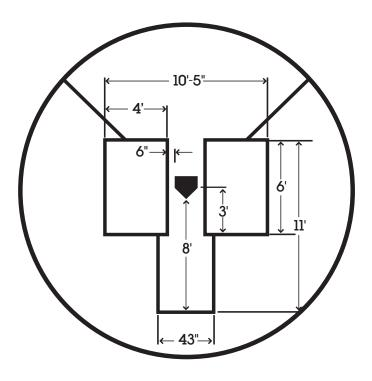


ULTIMATE PROFESSIONAL MOUND CLAY

10-Inch Pitching Mound:

Rear Slope Gradual To Circle Edge Table (Level Area) Pitching Rubber Sloped 1:12 see profile below Center of Mound Front Slope Wings

Home Plate Area:



Maintenance Tips

- Scrape our depressed area to properly clean
- DO NOT apply clay without first cleaning the affected area
 - Dampen the area with water
- Insert mound clay into depression and tamp clay down full compaction
 - Place infield mix on top of mound/batters box
 - After use, rake and fill in low spots at:

 Home plate and batter's box
 Pitcher's mound
 Around all bases



